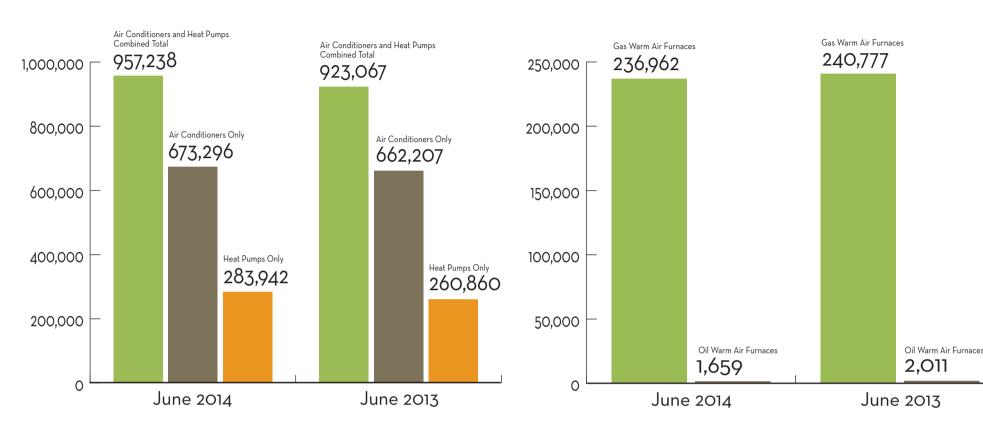
Facts + Figures

Source: The Air-Conditioning, Heating, and Refrigeration Institute (AHRI). Industry figures are estimates that are derived from the best available figures supplied by a sample of AHRI member companies.

Residential Electric Storage Water Heater Shipments Up 11 Percent in June

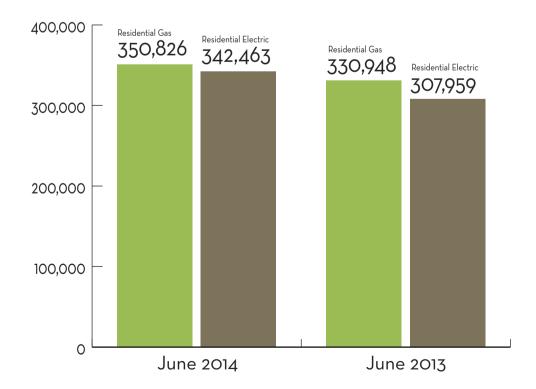


Central A/C and Air-Source Heat Pumps

U.S. shipments of central air conditioners and air-source heat pumps totaled 957,238 units in June 2014, up 3.7 percent from 923,067 units shipped in June 2013. U.S. shipments of air conditioners increased 1.7 percent, to 673,296 units, up from 662,207 units shipped in June 2013. U.S. shipments of air-source heat pumps increased 8.8 percent, to 283,942 units, up from 260,860 units shipped in June 2013.

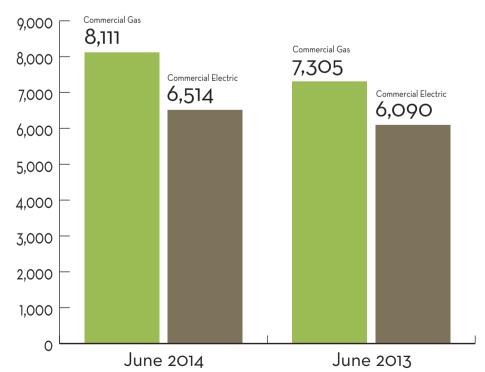
Warm Air Furnaces

U.S. shipments of gas warm air furnaces for June 2014 decreased 1.6 percent, to 236,962 units, down from 240,777 units shipped in June 2013. Oil warm air furnace shipments decreased 17.5 percent, to 1,659 units in June 2014, down from 2,011 units shipped in June 2013.



Residential Storage Water Heaters

U.S. shipments of residential gas storage water heaters for June 2014 increased 6.0 percent, to 350,826 units, up from 330,948 units shipped in June 2013. Residential electric storage water heater shipments increased 11.2 percent in June 2014, to 342,463 units, up from 307,959 units shipped in June 2013.



Commercial Storage Water Heaters

Commercial gas storage water heater shipments increased 11.0 percent in June 2014, to 8,111 units, up from 7,305 units shipped in June 2013. Commercial electric storage water heater shipments increased 7.0 percent in June 2014, to 6,514 units, up from 6,090 units shipped in June 2013.